

PORTFOLIO MANAGERS' VIEWS

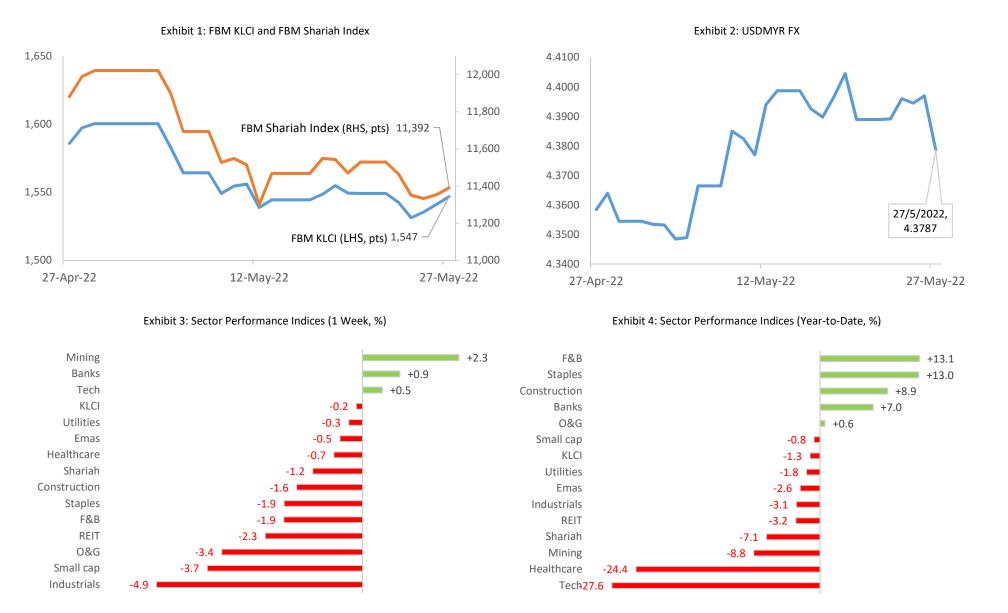


31 May 2022

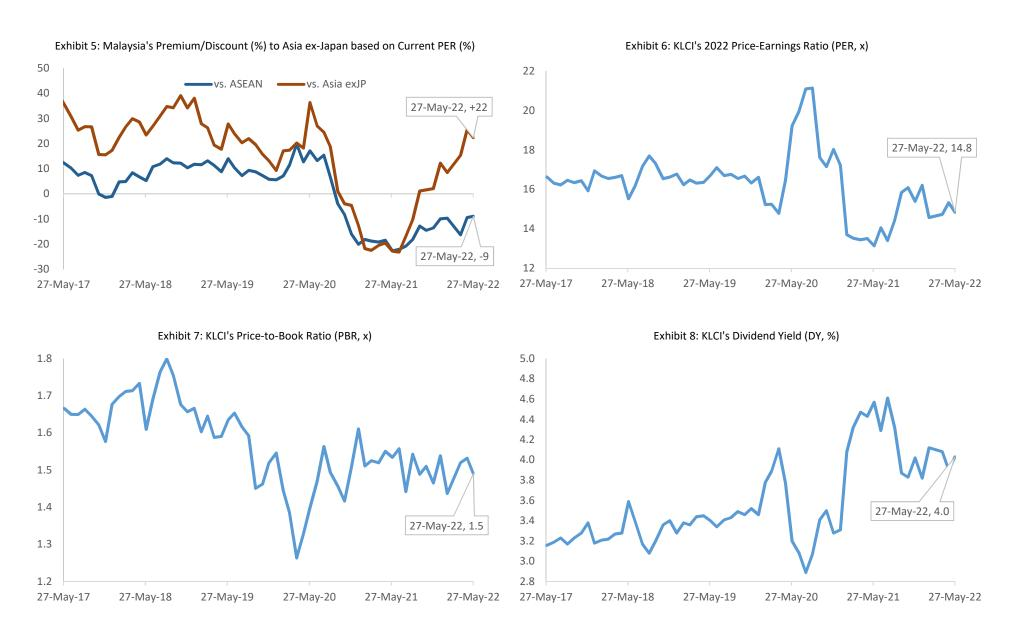
MALAYSIA & REGIONAL

- 1. THE WEEK IN REVIEW (24-28 May 2022): Last week, Malaysia Airports Holdings Berhad (MAHB) issued the traffic snapshot for April 2022. Passenger traffic movements in the KL International Airport (KLIA) and other airports in Malaysia totaled 2.78m in April, a 8% MoM decline compared to 3.03m in March due largely to a 15% fall in total domestic travel from 2.61m to 2.22m passengers over the same period. The fall in domestic travel can be attributed to the Ramadan month in April. Importantly, the opening of borders from 1 April 2022 saw international passenger movement jump 53% in a month to 643,000 in April, and year-to-date, a 94% increase to 1.61m international passengers. This increase marks a strong turning point after Malaysia recorded just 0.13m arrivals in year 2021 when borders were closed, and 26.1m arrivals in 2019 before the COVID-19 pandemic hit in early 2020. Pre-pandemic, tourist arrivals hovered at 26m annually in each of the five years from 2015-2019, with per capita expenditure of RM2,700-RM3,300 (source: Tourism Malaysia).
- **2. STRATEGY & OUTLOOK:** While the contribution of tourist receipts to the economy was just 5% before the pandemic, the impact of local movements have greater significance to the GDP. Easing of movement controls has seen improvements in the services sector, which made up 53% of Malaysia's GDP in Q1 2022. Double-digit jumps in were seen in retail (+11% YoY), accommodation (+87%), restaurants (+20%) and transportation (+27%). Out of the sectors above, retail is the fifth-highest in terms of contribution to Malaysia's services sector (14% share) and accounts for 8% of GDP. Our findings of retail companies in Malaysia are consistent with the improved landscape. A retail apparel operator had just reported a 25% YoY rise in sales in its latest Q1 2022 results, whereas a beverage producer and a leisure services company posted sales increases of 23% and 176% respectively in the same period. The economic reopening theme remains in play, supported by easing of movements and the return of domestic consumption. Our Malaysian and regional fund are invested in a number of stocks that benefit from the resurgence in domestic movement and spending.

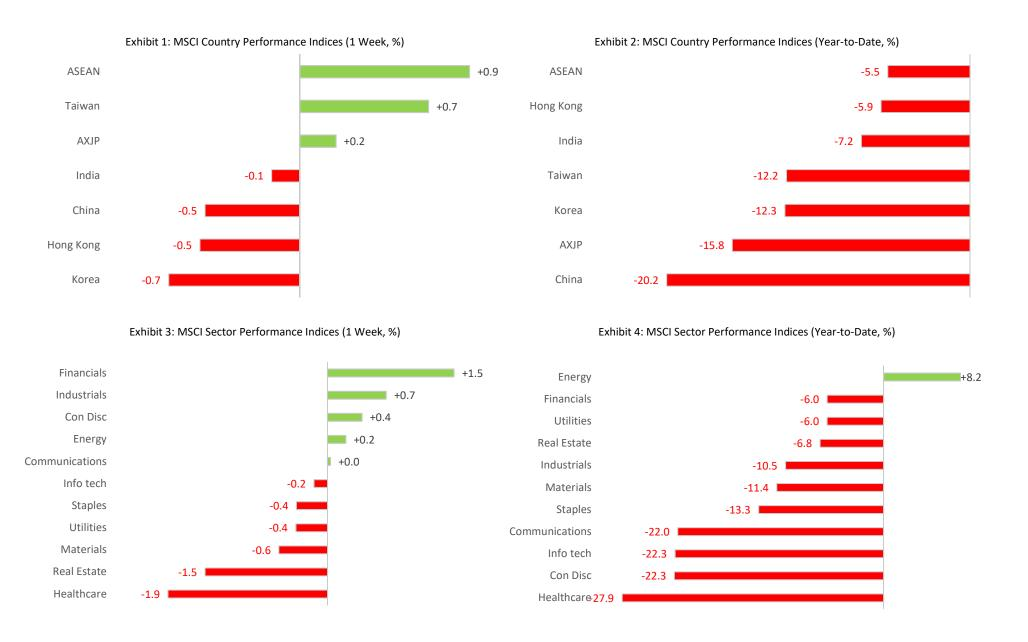
MALAYSIA



MALAYSIA

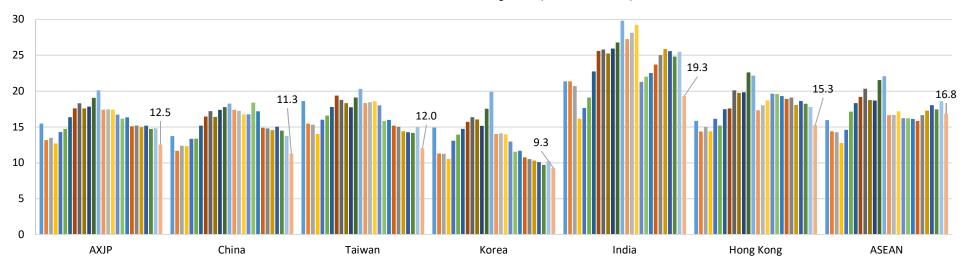


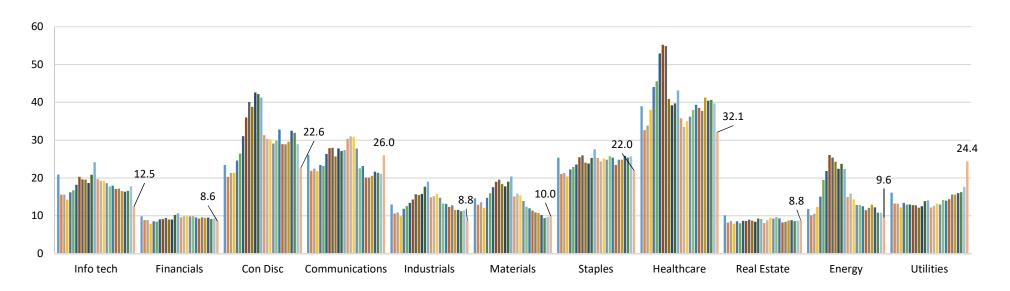
REGIONAL



REGIONAL

Exhibit 5: Year 2022 Price-Earnings Ratio (Dec 2019-Current)

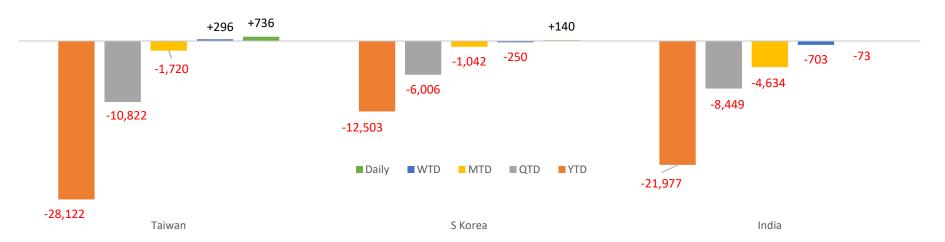




FOREIGN NET FLOWS

Exhibit 6: Selected ASEAN Equity Markets (Net USD mil) +4,488 ■MTD ■QTD ■YTD +4,005 +2,259 +1,635 +636 +315 +201 +32 +153 +93 +111 +94 +0 +3 +10 -0 -34 -100 -35 -565 -446 -347 -188 -154 -524 Thailand Philippines Indonesia Vietnam Malaysia

Exhibit 7: Selected North Asian Equity Markets (Net USD mil)



DISCLAIMER

This document is prepared for general circulation and for information purposes only and under no circumstances should it be considered or intended as an offer to sell or a solicitation of an offer to buy the securities referred to herein. Investors should note that values of such securities, if any, may fluctuate and that each security's price or value may rise or fall. Opinions or recommendations contained herein are in form of technical ratings and fundamental ratings. Fundamental ratings include various financial data from the income statement, balance sheet, and cash flow statement items such as sales, profit, all important ratios, cash flows, working capital, cash conversion cycle and etc. over the past quarters and years. Technical ratings may differ from fundamental ratings as technical valuations apply different methodologies and are purely based on price and volume-related information extracted from the relevant jurisdiction's stock exchange in the equity analysis. Accordingly, investors' returns may be less than the original sum invested. Past performance is not indicative of future performance. This document is not intended to provide personal investment advice and does not take into account the specific investment objectives, the financial situation and the particular needs of persons who may receive or read this document. Investors should therefore seek financial, legal and other advice regarding the appropriateness of investing in any securities or the investment strategies discussed or recommended in this document. The information contained herein has been obtained from sources believed to be reliable but such sources have not been independently verified by Astute Fund Management Berhad ("AFMB") (formerly known as Apex Investment Services Berhad) and consequently no representation is made as to the accuracy or completeness of this document by AFMB and it should not be relied upon as such. Accordingly, AFMB and its officers, directors, associates, connected parties and/or employees (collectively, "Representatives") shall not be liable for any direct, indirect or consequential losses or damages that may arise from the use or reliance of this document. Any information, opinions or recommendations contained herein are subject to change at any time, without prior notice. This document may contain forward-looking statements which are often but not always identified by the use of words such as "anticipate", "believe", "estimate", intend", "plan", "expect", "forecast", "predict" and "project" and statements that an event or result "may", "will", "can", "should", "could " or "might" occur or be achieved and other similar expressions. Such forward-looking statements are based on assumptions made and information currently available to us and are subject to certain risks and uncertainties that could cause the actual results to differ materially from those expressed in any forward-looking statements. Readers are cautioned not to place undue relevance on these forward looking statements. AFMB expressly disclaims any obligation to update or revise any such forward-looking statements to reflect new information, events or circumstances after the date of this publication or to reflect the occurrence of unanticipated events. AFMB and its officers, directors and employees, including persons involved in the preparation or issuance of this document, may, to the extent permitted by law, from time to time participate or invest in financing transactions with the issuer(s) of the securities mentioned in this document, perform services for or solicit business from such issuers, and/or have a position or holding, or other material interest or effect transactions, in such securities or options thereon, or other investments related thereto. In addition, it may make markets in the securities mentioned in the material presented in this document. One or more directors, officers and/or employees of AFMB may be a director of the issuers of the securities mentioned in this document to the extent permitted by law. This document is prepared for the use of AFMB clients, consultants or Representatives and may not be reproduced, altered in any way, transmitted to, copied or distributed to any other party in whole or in part in any form or manner without the prior express written consent of AFMB. AFMB and its Representatives accepts no liability whatsoever for the actions of third parties in this respect. This document is not directed to or intended for distribution to or use by any person or entity who is a citizen or resident of or located in any locality, state, country or other jurisdiction where such distribution, publication, availability or use would be contrary to law or regulation. This document is for distribution only under such circumstances as may be permitted by applicable law. The securities described herein may not be eligible for sale in all jurisdictions or to certain categories of investors. Without prejudice to the foregoing, the reader is to note that additional disclaimers. warnings or qualifications may apply based on geographical location of the person or entity receiving this document.

This document has not been reviewed by the Securities Commission Malaysia ("SC"), Federation of Investment Managers Malaysia ("FIMM") and Employees Provident Fund ("EPF"). The SC, FIMM and EPF are not liable for this document and are not in any way associated with this document. The SC, FIMM and EPF are not responsible for the contents herein and do not make any representation on the accuracy or completeness of this document, either in whole or in part.

Data, charts and news sources are derived from Bloomberg. Portfolio Managers' Views are from Astute Fund Management Berhad.